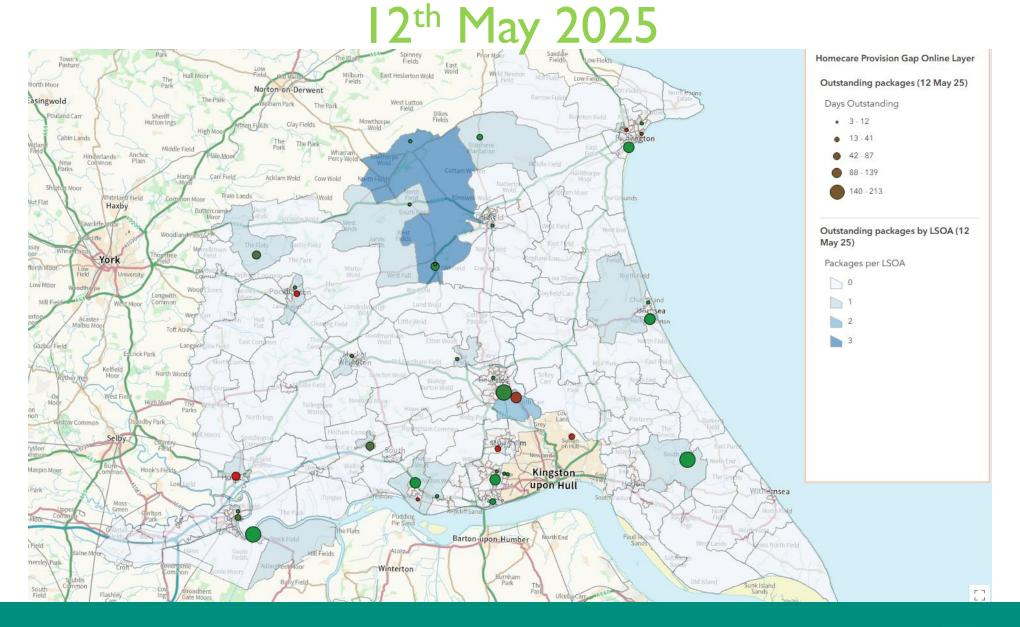


Adult Social Care Homecare Provider Situation Report



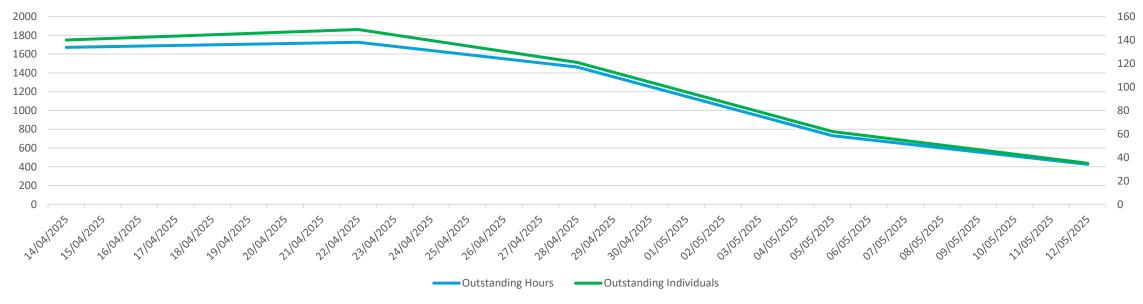
Outstanding

	Locality	Individuals	Total Hours
\downarrow	Lot 1 – Beverley	4	40
\downarrow	Lot 2 – Bridlington	3	31.5
\downarrow	Lot 3 – Goole	5	67.8
\downarrow	Lot 4 – Haltemprice	9	130
\downarrow	Lot 5 – Holderness (North)	5	38
\downarrow	Lot 6 – Holderness (South)	0	0
<u> </u>	Lot 7 – Wolds (West Wolds)	4	64
J			
• • • • • • • • • • • • • • • • • • •	Lot 8 – Wolds (Driffield)	5	55.5
lack lack lack	Grand Total	35	426

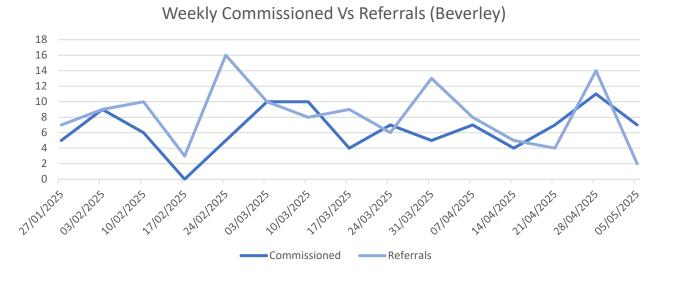
The table to the left is the number of outstanding individuals and hours by locality. Over the last week we have seen a decrease in hours and the number of individuals.

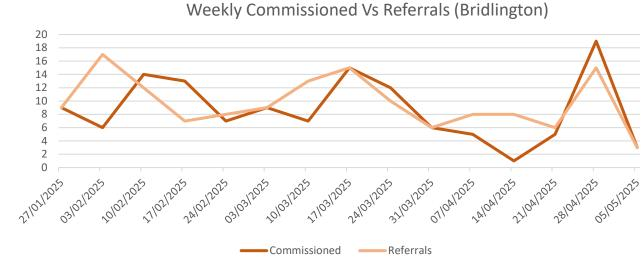
Haltemprice have the highest number of outstanding individuals and the highest number of outstanding hours.

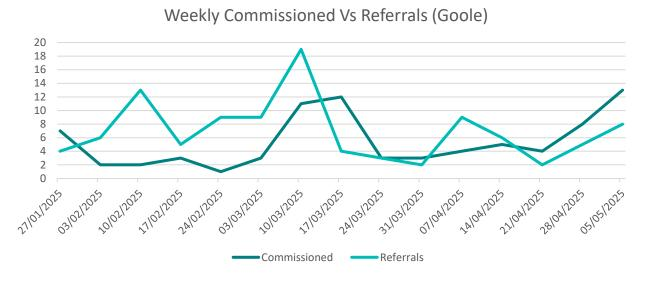
Total Outstanding - Over the Last 30 Days

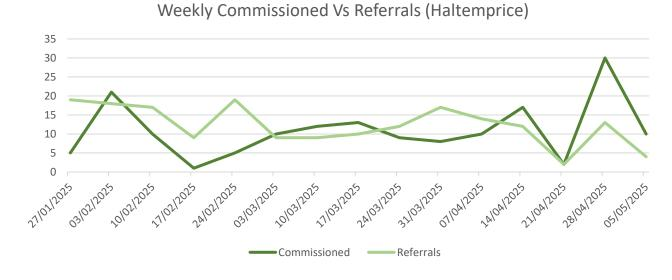


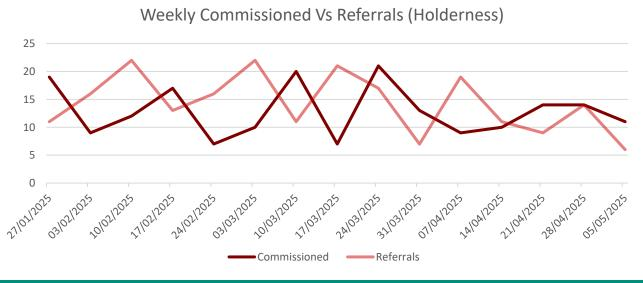
Commissioned Vs Referrals (last 3 months)

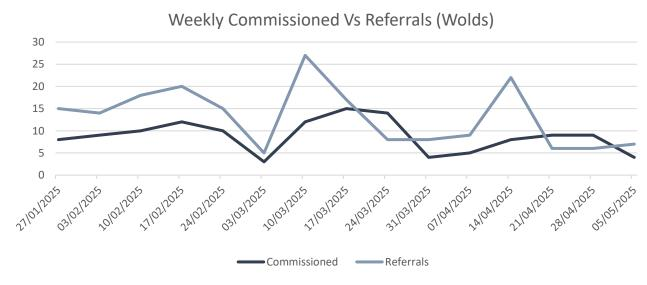












Further detail on all referrals is available through the CERT system and all offers should be placed through this system:

https://cert.eastriding.gov.uk/Account/Login.aspx

If you need to contact the Brokerage Team then please use the following:



contractors@eastriding.gov.uk



01482 396569